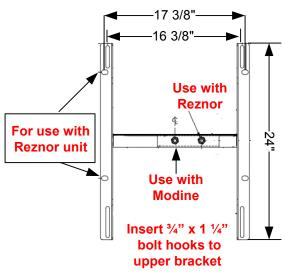


18550 County Rd. 81 Maple Grove, MN 55369 763-428-3677

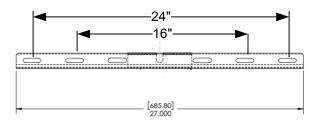
## **Unit Heater Bracket**

Part Number: UH24-UNV with M Angle

- Modine Hot Dawg HD 30 to 125,000 btu's
- Mount upper bracket to ceiling
- Attach lower bracket to unit
- Simply hook unit to upper bracket and tighten
- Hardware included with powder coat finish
- Rotates to any angle
- Carriers up to 400 lb.



Lower Bracket (bolts to unit) using 3/4 x 3/8" bolts & washers



Ceiling Bracket (bolts to ceiling)
Using 2 ½" x 3/8 lag bolts & washers

Hardware included

- 1- 1/2" x 1-1/4" flange bolt
- 2-  $2\frac{1}{2} \times \frac{3}{8} \log bots$
- 4- 3/4 x 3/8 bolts
- 4-3/8 locking nuts
- 10-3/8 bonded washers
- 2- safety brackets to level unit

Modine Hot Dawg 30 to 75,000 btu



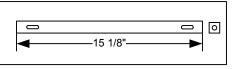


Part # RW-3/4
This ratcheted-end wrench works best

Modine Hot Dawg 100-125,000 btu requires Part # M-Angle



## Optional Part # M-Angle



Hardware included

- 4- 3/4 x 3/8 bolts
- 4-3/8 locking nuts
- 8- 3/8 bonded washers